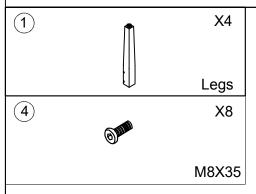
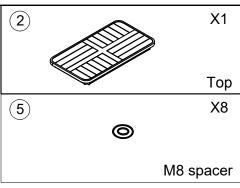
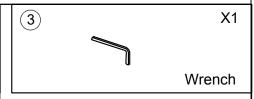
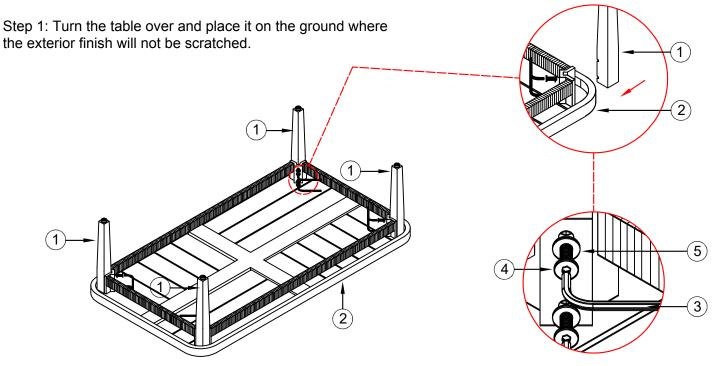


## Product Assembly Instructions Zella Rectangular Coffee Table

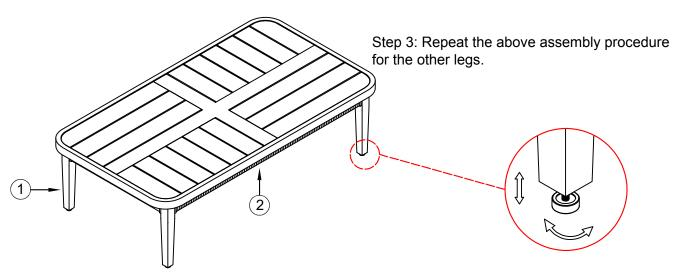








Step 2: Align the screw holes of the table legs with the screw holes of the table top, insert flat washers(5) and screws(4) into each hole, once the screws are in place, tighten the screw until firmly attached with the wrench provided.



Step 4: Turn the table over on the ground.