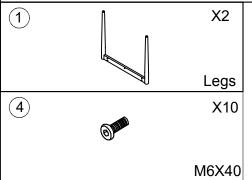
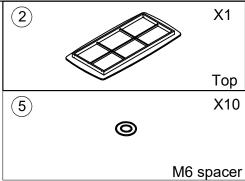
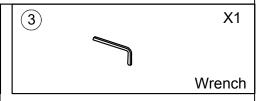
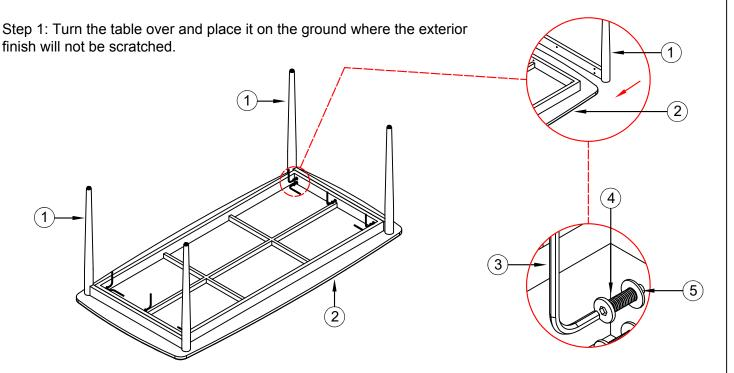


Product Assembly Instructions Rhodes Rectangular Dining Table









Step 2: Align the screw holes of the table legs with the screw holes of the table top,insert flat washers(5) and screws(4) into each hole,once the screws are in place, tighten the screw until firmly attached with the wrench provided.

