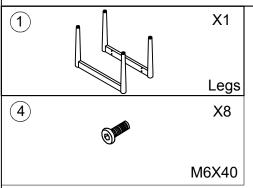
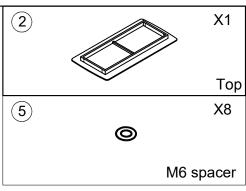
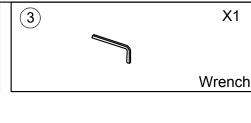


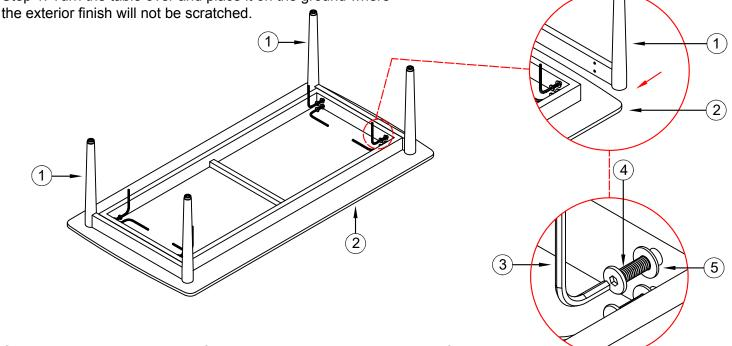
Product Assembly Instructions Rhodes Rectangular Coffee Table







Step 1: Turn the table over and place it on the ground where



Step 2: Align the screw holes of the table legs with the screw holes of the table top, insert flat washers(5) and screws(4) into each hole, once the screws are in place, tighten the screw until firmly attached with the wrench provided.

